
Union Bank = Hardworking Capital
= State Farm CVGP Tournament Draw for: CV Team Cup '15 Division: 5.0 Men's Doubles Dates: November 13th-15th, 2015 CaevaryN Donny Evans / Felich Ryan 6-3,6-0 6-4,6-2 Rosser KH

Coachella Valley Grand Prix Tennis Four Team Round Robin



Division:

CV Team Cup / 4.5 Men's Doubles

ROUND ROBIN FORMAT (for each round): Play best 2 of 3 sets with a match tie break in lieu of the 3rd set

Winner determined as follows:

- 1) total matches won
- 2) head-to-head
- 3) percentage of games won (# of games won divided by # games lost)

FOR 4 TEAMS

ROUND	COURT # (check in)	Date/Time
1	1 vs 2	Saturday 11/14 11:00 AM SCC
1	3 vs 4	Saturday 11/14 11:00 AM SCC
2	1 vs 3	Saturday 11/14 2:00 PM SCC
2	2 vs 4	Saturday 11/14 2:00 PM SCC
3	1 vs 4	Sunday 11/15 9:30 AM SCC
3	2 vs 3	Sunday 11/15 9:30 AM SCC

(Tournament Desk Only) Results Tally:

Indicate match score (I.e. 6-4, 7-5) in the square by each teams name for EACH round played. At the end of ALL rounds, indicate under Total Matches Won the total number of matches each team won (i.e. 1 or 2). Indicate totals number of games each team won for all rounds combined (i.e. 25). Indicate total games each team lost for all rounds combined (i.e. 5) If necessary, calculate the final column (%). Shaded block denotes a "bye." Players to report scores at the end of each round played.

pt.	TEAM	Round 1	Round 2	Round 3	Total Matches Won	Games Won	Games Lost	%
1	Perceras / Partida	L 3-4 2-4	w 4-6 6-3 10-7	L 1-4 0-4		,		
2	Lansangan / Hought	W 6-3 6-2	4-4	W 6-4	2 10			
3	Weintraub / Miller	L 0-6	L 6-4 3-4 7-10	4-4				
4	Bailin / Smith	w le-0 le-1	W 7-5	W 6-1	(15)			

Sun SAT HW Z KH Z SF4

Coachella Valley Grand Prix Tennis Three Team Round Robin

Event: CV Team Cup

Division: 9.5 Combo Mixed Doubles

ROUND ROBIN FORMAT (for each round): Play best 2 of 3 sets, w/ match tie break in lieu of 3rd set

Winner determined as follows:

1) total matches won

2) head-to-head

3) percentage of games won

(# of games won divided by # games lost)

= Kr.st: Housen

= Hardworking Capiter

= State Farm

FOR	3	TE	A	VIS
-----	---	----	---	-----

ROUND	COURT # (check in)	Date/Time
1	1 vs 2	Friday 11/13 6:30 PM SCC
2	1 vs 3	Saturday 11/14 3:30 PM SCC
3	2 vs 3	Sunday 11/15 11:00 AM SCC

Results Tally:

(Tournament Desk Only)

Indicate match score (i.e. 6-4, 7-5) in the square by each teams name for <u>EACH</u> round played. At the end of <u>ALL</u> rounds, indicate under Total Matches Won the total number of matches each team won (i.e. 1 or 2). Indicate total number of games each team won for <u>all</u> rounds combined (i.e. 25). Indicate total games each team lost for <u>all</u> rounds combined (i.e. 5). If necessary, calculate the final column (%). Shaded block denotes a "bye." Players to report scores at the end of each round played.

#	TEAM	Round 1	Round 2	Round 3	Total Matches Won	Games Won	Games Lost	%
1	Queen / Bittner	L 9-4 3-4	1-6		.ts.			
2	Olson / Dolemo	W 6-A		W64	121			
3	Rosser / Shuffleton		W 6-1 6-3	2-4	2 100			

Frei SAT SLEN

Coachella Valley Grand Prix Tennis Three Team Round Robin

Event: CV Team Cup

Division: 4.5 Women's Doubles

ROUND ROBIN FORMAT (for each round): Play best 2 of 3 sets, w/ match tie break in lieu of 3rd set

Winner determined as follows:

- 1) total matches won
- 2) head-to-head
- 3) percentage of games won

(# of games won divided by # games lost)

= union Back
= Kristi Hanson
= Hardworking Capital
= State Form

FOR 3 TEAMS

ROUND	COURT # (check in)	Date/Time
1	1 vs 2	Saturday 11/14 9:30 AM SCC
2	1 vs 3	Saturday 11/14 12:30 PM SCC
3	2 vs 3	Sunday 11/15 8:00 AM SCC

Results Tally:

(Tournament Desk Only)

Indicate match score (I.e. 6-4, 7-5) in the square by each teams name for <u>EACH</u> round played. At the end of <u>ALL</u> rounds, indicate under Total Matches Won the total number of matches each team won (I.e. 1 or 2). Indicate total number of games each team won for <u>all</u> rounds combined (I.e. 25). Indicate total games each team lost for <u>all</u> rounds combined (I.e. 5). If necessary, calculate the final column (%). Shaded block denotes a "bye." Players to report scores at the end of each round played.

#	TEAM	Round 1	Round 2	Round 3	Total Matches Won	Games Won	Games Lost	%
1	Fiscalini / Morrow	3-6	1-4					
2	Ketner / Tucker	W 6-0 6-3		L 46 36	2 10			
3	Casares / Ball		w le-1 le-4	W 4-4 4-3	135			

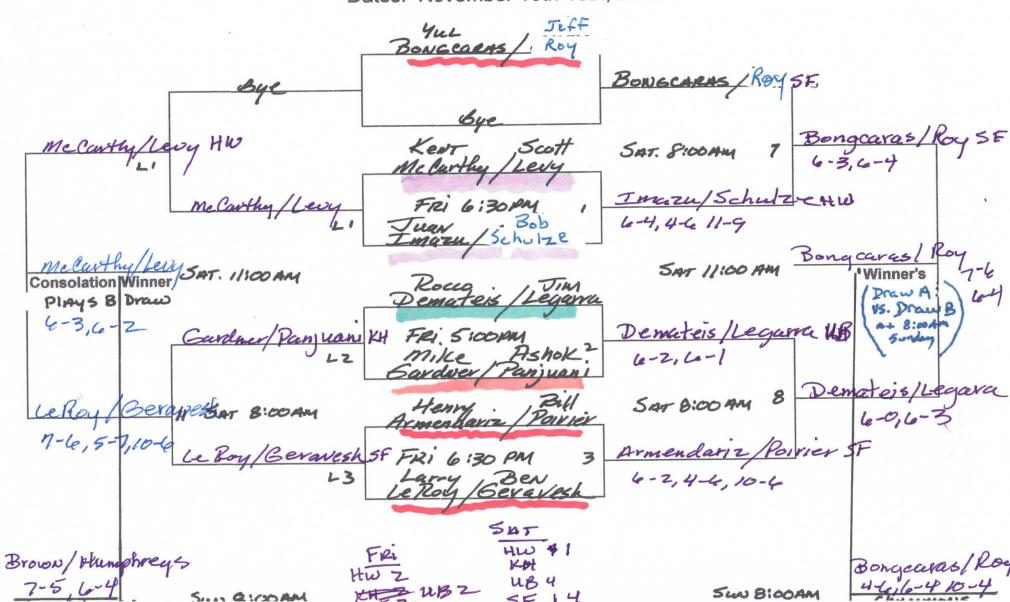
SAT KHO HW Z SF Z



- vanon Bank

Division: 4.0 Men's Doubles (Draw A)

Dates: November 13th-15th, 2015



CVGP Tournament Draw for: CV Team Cup '15

Division: 4.0 Men's Doubles (Draw B)

Dates: November 13th-15th, 2015 Brown Humphrey 3 pt 8:00 AU 6-1,6 Consolation Winner Plays A Dame

Coachella Valley Grand Prix Tennis Three Team Round Robin

Event: CV Team Cup


Division: 4.0 Women's Doubles

ROUND ROBIN FORMAT (for each round): Play best 2 of 3 sets, w/ match tie break in lieu of 3rd set

Winner determined as follows:

- 1) total matches won
- 2) head-to-head
- 3) percentage of games won

(# of games won divided by # games lost)



FOR 3 TEAMS

ROUND	COURT # (check in)	Date/Time
1	1 vs 2	Saturday 11/14 9:30 AM SCC
2	1 vs 3	Saturday 11/14 12:30 PM SCC
3	2 vs 3	Sunday 11/15 8:00 AM SCC

Results Tally:

(Tournament Desk Only)

Indicate match score (I.e. 6-4, 7-5) in the square by each teams name for EACH round played. At the end of ALL rounds, indicate under Total Matches Won the total number of matches each team won (i.e. 1 or 2). Indicate total number of games each team won for all rounds combined (i.e. 25). Indicate total games each team lost for all rounds combined (i.e. 5). If necessary, calculate the final column (%). Shaded block denotes a "bye." Players to report scores at the end of each round played.

#	TEAM	Round 1	Round 1 Round 2 Round 3		Total Matches Won	Games Won	Games Lost	%
1	Fleming / Schlappi	W 4-4 7-6 10-6	L 6-1 2-2. retired		2 mb			
2	Chiesi / Nilsen	L 6-4 6-7 10-10		L 1-69 3-4				
3	Marrotte / Joy		w 1-4 22. retired	W 401	135	19		

KH 2

Coachella Valley Grand Prix Tennis Four Team Round Robin

Division:

CV Team Cup / 4.0 Mixed Doubles

ROUND ROBIN FORMAT (for each round): Play best 2 of 3 sets with a match tie break in lieu of the 3rd set

Winner determined as follows:

- 1) total matches won
- 2) head-to-head
- 3) percentage of games won (# of games won divided by # games lost)

		D	A	T	F	۵	M	S
_	•	rs.	40	- 1		m	rvi	-

	FOR 4 IL	LAMO
ROUND	COURT # (check in)	Date/Time
1	1 vs 2	Friday 11/13 8:00 PM SCC
1	3 vs 4	Friday 11/13 8:00 PM SCC
2	1 vs 3	Saturday 11/14 3:30 PM SCC
2	2 vs 4	Saturday 11/14 3:30 PM SCC
3	1 vs 4	Sunday 11/15 1100 AM SCC
3	2 vs 3	Sunday 11/15 11:00 AM SCC

= union Bouk = Kristi Hanson = Hardwarking Capital = State Form

Results Tally: (Tournament Desk Only)

Indicate match score (I.e. 6-4, 7-5) in the square by each teams name for EACH round played. At the end of <u>ALL</u> rounds, indicate under Total Matches Won the total number of matches each team won (I.e. 1 or 2). Indicate totals number of games each team won for all rounds combined (I.e. 25). Indicate total games each team lost for <u>all</u> rounds combined (I.e. 5) If necessary, calculate the final column (%). Shaded block denotes a "bye." Players to report scores at the end of each round played.

						3.			9	
#	TEAM	Round 1	Round 2	Round 3	Total Matches Won	Games Won	Games Lost	%		
1	Tavel.	W 6-7 6-4 10-4	0-6	L default	1	у.				
2	Poirier / Poirier	4-10	1 0-6 6-3 4-10	W 4-6	2-1 w				15	Head te
3	Pendergraph / Weisheit	w 34c	w 6-3 6-0	L 44 7 7 7 10	200			. 4	2 rd	Head
4	Legarra / Fleming	L 4-6	W 60 3-4 10-4	w default	2 W			-	Z	
	10 10 10	o to Hub	. 11/7	2 HW						
	1 10	1 12 KH	KH	O KH	2					

Coachella Valley Grand Prix Tennis Four Team Round Robin

Division:

CV Team Cup / 3.5 Men's Doubles

ROUND ROBIN FORMAT (for each round): Play best 2 of 3 sets with a match tie break in lieu of the 3rd set = Krist. Hanson = Krist. Hanson = Hardworking Capital = State Farm

Winner determined as follows:

- 1) total matches won
- 2) head-to-head
- 3) percentage of games won (# of games won divided by # games lost)

FOR A TEAMS

ROUND	COURT # (check in)	Date/Time		
1	1 vs 2	Saturday 11/14 9:30 AM SCC		
1	3 vs 4	Saturday 11/14 9:30 AM SCC		
2	1 vs 3	Saturday 11/14 12:30 PM SCC		
2	2 vs 4	Saturday 11/14 12:30 PM SCC		
3	1 vs 4	Sunday 11/15 8:00 AM SCC		
3	2 vs 3	Sunday 11/15 8:00 AM SCC		

Results Tally:

(Tournament Desk Only)

Indicate match score (I.e. 6-4, 7-5) in the square by each teams name for EACH round played. At the end of ALL rounds, indicate under Total Matches Won the total number of matches each team won (I.e. 1 or 2). Indicate totals number of games each team won for all rounds combined (i.e. 25). Indicate total games each team lost for all rounds combined (i.e. 5) If necessary, calculate the final column (%). Shaded block denotes a "bye." Players to report scores at the end of each round played.

	#	TEAM	Round 1	Round 2	Round 3	Total Matches Won	Games Won	Games Lost	%
1)	1	Fiscalini / Wilhelm	w le-2 le-2	w 6-0 6-2	W 6-4 6-1	131			
1	2	Delancey /	L 7-6e 26e	6-3 10-8	W. 4-2 7-5	2 40			
2		Carter / Bailin	1-6	2-6	L 2.4 5-7				
	4	Heidbrink / Duong	w 6-3	2 4-4	1-4				

HW-Z

5F- 0

CVGP Tournament Draw for: CV Team Cup '15

= Kristi Henson 2 Hardworking Cal 5tete Farm

Division: 3.5 Women's Doubles (Draw A)

Dates: November 13th-15th, 2015

TRINI Mari Patty Diane Play Draw B Sylvie J. Ponna Sunseri SUN 8:00 AM

CVGP Tournament Draw for: CV Team Cup '15

Division: 3.5 Women's Doubles (Draw B)

