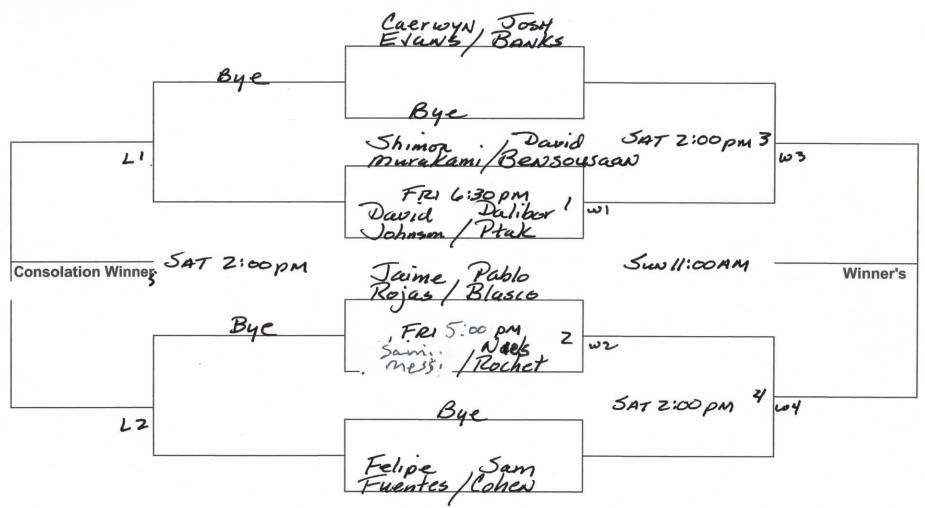


Division: 5.0 Men's Doubles



## Coachella Valley Grand Prix Tennis Four Team Round Robin

#### Division:

#### Women's 5.0 Doubles

Winner determined as follows:



ROUND ROBIN FORMAT (for each round): Play best 2 of 3 sets, regular scoring

- 1) total matches won
- 2) head-to-head
- 3) percentage of games won (# of games won divided by # games lost)

**FOR 4 TEAMS** 

ROUND	COURT # (check in)	Date/Time
1	1 vs 2	Sat, 2/21 at 9:30 AM, SMR
1	3 vs 4	Sat, 2/21 at 9:30 AM, SMR
2	1 vs 3	Sun, 2/22 at 8:00 AM, SMR
2	2 vs 4	Sun, 2/22 at 8:00 AM, SMR
3	1 vs 4	Sun, 2/22 at 11:00 AM, SMR
3	2 vs 3	Sun, 2/22 at 11:00 AM, SMR

Results Tally:

(Tournament Desk Only)

Indicate match score (I.e. 6-4, 7-5) in the square by each teams name for EACH round played. At the end of <u>ALL</u> rounds, indicate under Total Matches Won the total number of matches each team won (I.e. 1 or 2). Indicate totals number of games each team won for all rounds combined (I.e. 25). Indicate total games each team lost for <u>all</u> rounds combined (I.e. 5) If necessary, calculate the final column (%). Shaded block denotes a "bye." Players to report scores at the end of each round played.

#	TEAM	Round 1	Round 2	Round 3	Total Matches Won	Games Won	Games Lost	%
1	Glasgow/Capellari							
2	Dolemo/Woods				*			
3	Andrade/Naumu							
4	Gonzalez DS/Arruda							

## Coachella Valley Grand Prix Tennis Four Team Round Robin

#### **Division:**

#### 9.5 Combo Mixed Doubles

Winner determined as follows:



ROUND ROBIN FORMAT (for each round): Play best 2 of 3 sets, regular scoring

- 1) total matches won
- 2) head-to-head
- 3) percentage of games won (# of games won divided by # games lost)

**FOR 4 TEAMS** 

ROUND	COURT # (check in)	Date/Time
1	1 vs 2	Fri, 2/20 at 6:30 PM, SMR
1	3 vs 4	Fri, 2/20 at 6:30 PM, SMR
2	1 vs 3	Sat, 2/21 at 3:30 PM, SMR
2	2 vs 4	Sat, 2/21 at 3:30 PM, SMR
3	1 vs 4	Sun, 2/22 at 2:00 PM, SMR
3	2 vs 3	Sun, 2/22 at 2:00 PM, SMR

Results Tally:

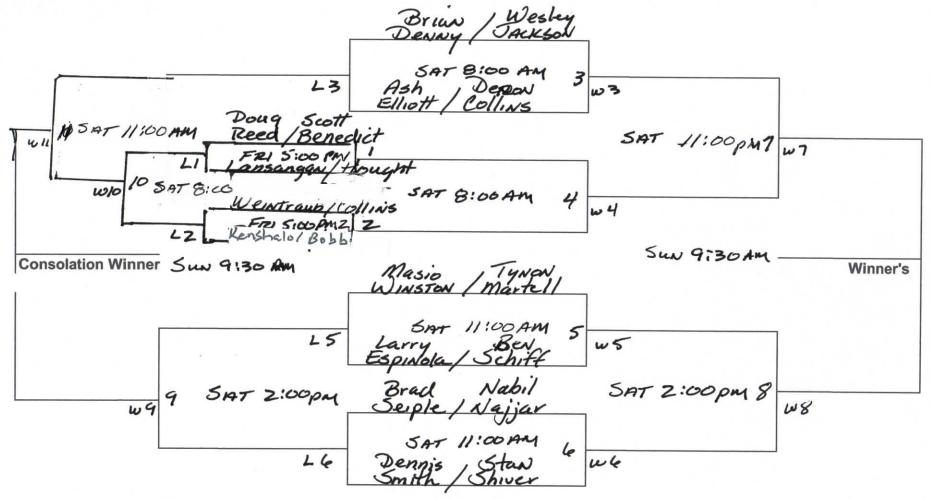
(Tournament Desk Only)

Indicate match score (I.e. 6-4, 7-5) in the square by each teams name for EACH round played. At the end of <u>ALL</u> rounds, indicate under Total Matches Won the total number of matches each team won (I.e. 1 or 2). Indicate totals number of games each team won for all rounds combined (I.e. 25). Indicate total games each team lost for <u>all</u> rounds combined (I.e. 5) If necessary, calculate the final column (%). Shaded block denotes a "bye." Players to report scores at the end of each round played.

#	TEAM	Round 1	Round 2	Round 3	Total Matches Won	Games Won	Games Lost	%
1	Elliott/Dolemo							
2	Smith/Hawks	2						
3	Fuentes/Arruda							
4	Cohen/Capellari	-						

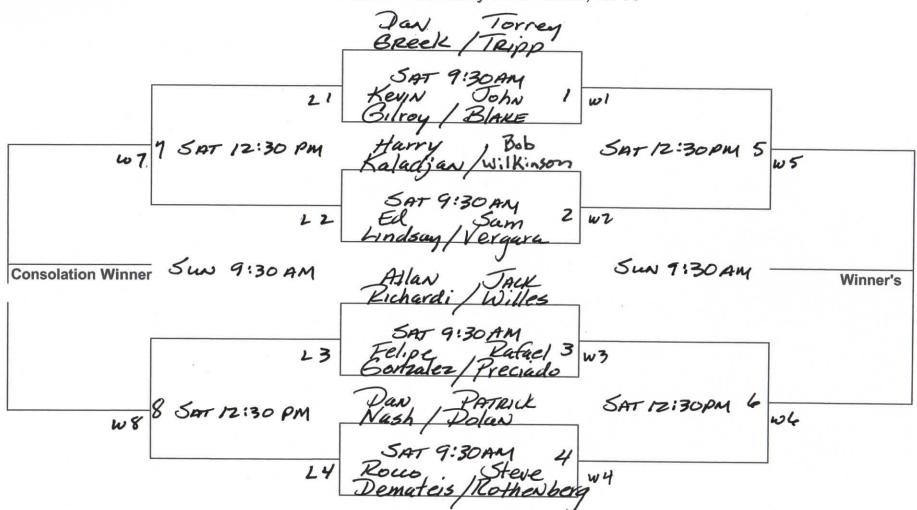


Division: 4.5 Men's Doubles



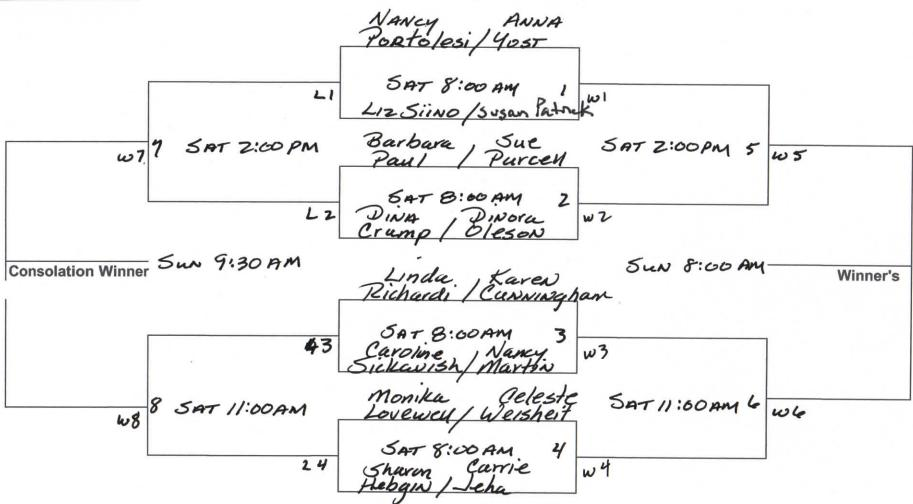


Division: 4.0 Men's Doubles





Division: 4.0 Women's Doubles



## Coachella Valley Grand Prix Tennis Four Team Round Robin

Division:

4.0 Mixed Doubles

Winner determined as follows:



ROUND ROBIN FORMAT (for each round): Play best 2 of 3 sets, regular scoring

- 1) total matches won
- 2) head-to-head
- 3) percentage of games won (# of games won divided by # games lost)

**FOR 4 TEAMS** 

ROUND	COURT # (check in)	Date/Time
1	1 vs 2	Fri, 2/20 at 6:30 PM, SMR
1	3 vs 4	Fri, 2/20 at 6:30 PM, SMR
2	1 vs 3	Sat, 2/21 at 3:30 PM, SMR
2	2 vs 4	Sat, 2/21 at 3:30 PM, SMR
3	1 vs 4	Sun, 2/22 at 2:00 PM, SMR
3	2 vs 3	Sun, 2/22 at 2:00 PM, SMR

Results Tally:

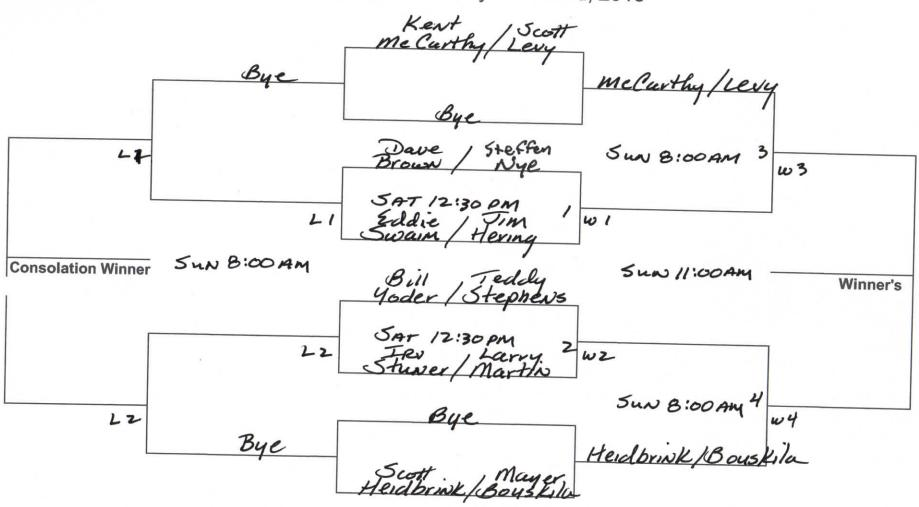
(Tournament Desk Only)

Indicate match score (I.e. 6-4, 7-5) in the square by each teams name for EACH round played. At the end of <u>ALL</u> rounds, indicate under Total Matches Won the total number of matches each team won (I.e. 1 or 2). Indicate totals number of games each team won for all rounds combined (I.e. 25). Indicate total games each team lost for <u>all</u> rounds combined (I.e. 5) If necessary, calculate the final column (%). Shaded block denotes a "bye." Players to report scores at the end of each round played.

#	TEAM	Round 1	Round 2	Round 3	Total Matches Won	Games Won	Games Lost	%
1	Rubin/Pieper							
2	Bittner/Bittner							
3	Harris/Hull							
4	Gomez/Shore							

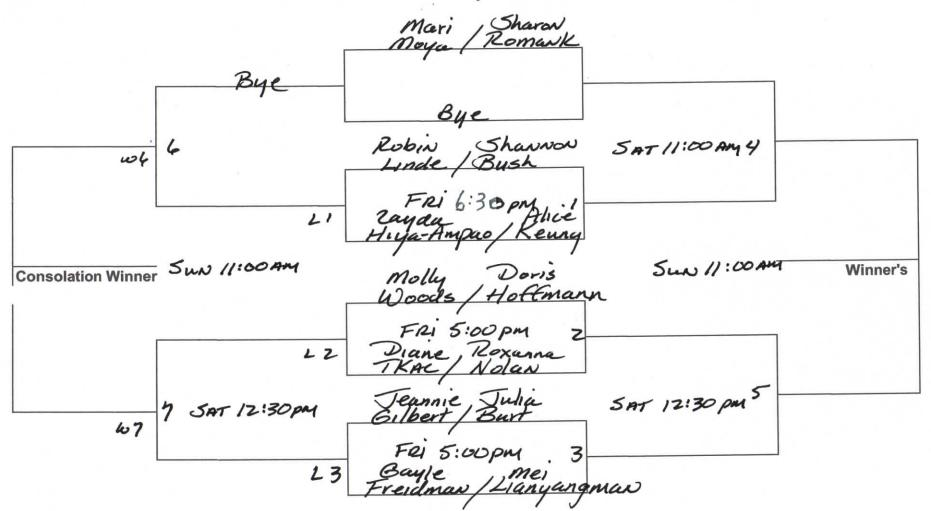


Division: 3.5 Men's Doubles





Division: 3.5 Women's Doubles



# Coachella Valley Grand Prix Tennis Three Team Round Robin

**Event: Shadow Mountain Resort #1** 

Division: 3.5 Mixed

ROUND ROBIN FORMAT (for each round): Play best 2 of 3 sets, regular scoring

Winner determined as follows:

Coachella

- 1) total matches won
- 2) head-to-head
- 3) percentage of games won
- (# of games won divided by # games lost)





Results Tally:

(Tournament Desk Only)

Indicate match score (I.e. 6-4, 7-5) in the square by each teams name for <u>EACH</u> round played. At the end of <u>ALL</u> rounds, indicate under Total Matches Won the total number of matches each team won (I.e. 1 or 2). Indicate total number of games each team won for <u>all</u> rounds combined (I.e. 25). Indicate total games each team lost for <u>all</u> rounds combined (I.e. 5). If necessary, calculate the final column (%). Shaded block denotes a "bye." Players to report scores at the end of each round played.

#	TEAM	Round 1	Round 2	Round 3	Total Matches Won	Games Won	Games Lost	%
1	Duong/Essex							
2	Heidbrink/Tkac							
3	Woods/Friedman							



## 2015 CVGP Sponsors

We would like to recognize the 2015 CVGP sponsors that make it possible for us to do what we do for tennis in the desert! Please support the people that support us.

Company Name	Contact Name		
State Farm Insurance			
(Presenting Sponsor)	Cindy Pieper		
Kristi Hanson Architects, Inc.	Jennifer Wilhelmson		
Pete Carlson's Golf & Tennis	Pete & Edna Carlson		
Keller Williams Realty - The	Scott & Kathleen		
Heidbrink Group	Heidbrink		
Hardworking Capital	Vance Boucher		
Llewellyn Supply	Chris Bowen		
Union Bank	Richard Weintraub		
Personal Sponsorship	Ed & Mary Carter		
Nicole's Computer Works	Nicole Viliunas		
Desert Fitness Group	Leslie Shuffleton		
Head Penn Racquet Sports	Tom Kelley		